
# Banole<sup>®</sup> protects... Crops & the environment

Biodegradable adjuvant for fungicides



# A practical guide

for controlling Black Sigatoka disease on Bananas

specialfluids.totalenergies.com

2022 - TotalEnergies Fluids SAS - Head Office : 24 Cours Michelet – La Défense 10, 92069 Paris La Défense Cedex, France Writing : Eric Bureau - Design and production: R2D2 Communication. Photos: ©Fotolia, G. Vallée, Chanelle, Rgbspace, P. Myotte, D. Kania, B. Bernier, Bluesky6867, ajm, PeaPop, A. Bramwell

# **TotalEnergies Fluides: our commitment**

Aware of the necessity of protecting our ecosystems while preserving the yields and the quality of the crops, TotalEnergies Fluides elaborated a range of crop protection oils with the aim of avoiding the numerous inconveniences linked to the use of classic pesticides.

TotalEnergies Fluides collaborates actively with research centers, technical institutes and producers for the search for new ways of pests and diseases control in plant protection.

These combined programs allow developing more economic and more rational treatments, which free the crops of pesticides residues and which do not induce the development of resistance of pests and disesases.

→ Introduction	4
History of the disease Countries where black Sigatoka has been detected	5 6
→ Dissemination of the disease Release Transport	8
→ Installation of the parasite Germination Symptoms of the disease	9
→ Control of the disease Fungicide resistance Paraffinic adjuvant Biological forecast Method Observation plots Observations of the disease	11 11 11 15 15
Calculation Interpretation of the results	16 18
→ Conclusion	19
→ Bibliography	20
→ Banole distributors	21

# Introduction

Banana and plantain cultivations are important socioeconomic activities in most of the tropical regions of the world.

Black leaf streak caused by the fungus *Pseudocercospora fijiensis (formerly Mycosphaerella fijiensis* (Black Sigatoka) is the most destructive leaf disease on Banana. Severe leaf spotting adversely affects photosynthesis capability of the leaves and when few leaves are retained on the plant at harvest time, the fruit will prematurely ripen in the field.

For many years, TotalEnergies has been closely involved in the control of Sigatoka disease on banana trees with the adjuvant BANOLE<sup>®</sup>, which was specifically designed to help combat the disease.

BANOLE<sup>®</sup> is a biodegradable banana spray oil. Its molecular structure is different from conventional spray oils due to a modern manufacturing process. Its physicochemical characteristics for the beneficial action on crop in terms of selectivity and efficiency.

Our technical support, as illustrated by this guide, is available to all BANOLE<sup>®</sup> adjuvant users and is given by an experienced agronomist, well versed in the diseases of banana cultivation.

This guide has been written to help consultants, technicians and growers involved in Black Sigatoka control and gives clear indications on the evaluation of the disease followed by appropriate recommendations for its management.



### TotalEnergies is a world leader in the Banana Spray Oil market thanks to the many years of experience it has accumulated:

#### → A worldwide experience

BANOLE® is marketed as a specific adjuvant for fungicides applied in aerial or ground applications to control Black Sigatoka disease of bananas and plantains in the following countries: Belize, Brazil, Cameroon, Colombia, Costa Rica, Dominica, Dominican Republic, Ecuador, Guadeloupe, Guatemala, Honduras, India, Indonesia, Ivory Coast, Jamaica, Martinica, Mexico, Nicaragua, Panama, Philippines, Porto Rico, St Lucia, Surinam and Venezuela.

# **History of the disease**



The first record of banana leaf spot was from Java in 1902. The next was from the Sigatoka district on the island Viti Levu, Fidji in 1912 where the disease acquired its name.

The pathogen, *Pseudocercospora musae (formerly Mycosphaerella musicola* LEACH) (named Yellow Sigatoka) spread to all major banana growing areas from its Australasia-Southeast Asian base causing serious losses.

A new Sigatoka like leaf spot disease that was more difficult to control than Yellow Sigatoka was first recognised by RHODES in Fiji in 1963 and called black leaf streak. It appeared in the same valley of Viti Levu where *Mycosphaerella musicola* had been identified as a major pathogen of banana cultivation 50 years ago.

In 1964, Leach described the risk of extension of this new disease of «big threat» and was afraid that the abundance of ascospores produced by the pathogen and transported by air movements can lead to the scattering all over the world, in a faster way than for Yellow Sigatoka.

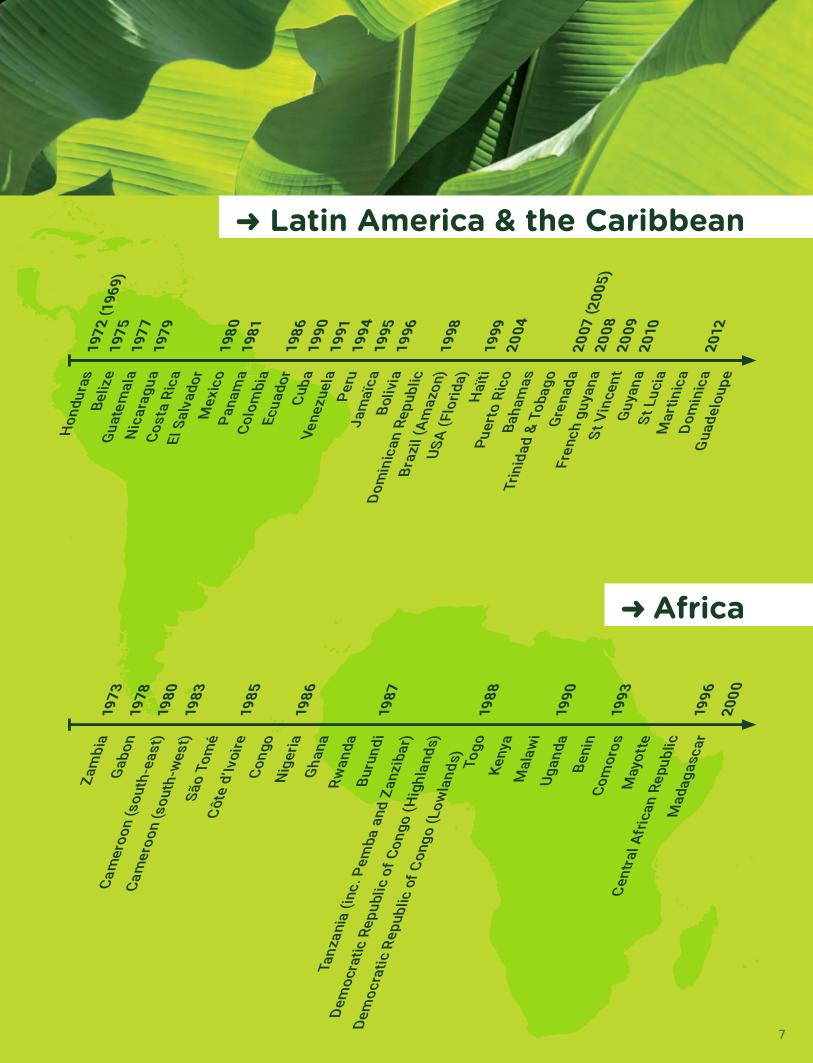
Afterward, in the neighborhood of 1970, the pathogen is identified as *Mycosphaerella fijiensis* MORELET, causal agent of Black Sigatoka and propagates in the Pacific region and in certain regions of Australia and the Southeast of Asia.

Since then, Black Sigatoka propagated in the rest of Asia, Latin America and Africa where it causes a particular concern due to its devastating effect on banana and plantain cultivation.

# **Countries where Black Sigatoka disease has been detected**<sup>\*</sup>

### → Australia / Oceania





# **Dissemination** of the disease

The dissemination of the disease is realized by spores: ascospores for the sexual stage and conidias for the asexual stage.

According to Linneus classification, the causal agent is Mycosphaerella fijiensis MORELET for the sexual stage and Paracercospora fijiensis DEIGHTON for the asexual stage.

There are two phases in the dissemination of the disease: the release of the ascospores and the conidias on one side and their transport on the other side.



#### → Release

Conidias, when they are ripe, are released by rainfalls or overhead irrigation.

Ascospores are projected out of the perithecias when they split under the action of dew, rainfalls or overhead irrigation.

#### → Transport

Conidias are mainly carried vertically by water. They are responsible for suckers, infestation of bordering plants and re-infestation on the same plant.

Ascospores are carried laterally and vertically by air currents which are responsible for the spread of the disease over large distances.



# Installation of the parasite

#### → Germination

Following the transport, conidias or ascospores reach the host plant where, if temperature and humidity are favourable, germination can occur within 6 hours.

#### → Symptoms of the disease

An incubation period follows germination. This non visible phase is followed by the appearance of visible symptoms of the disease, from the first stage until necrosis.

Duration of the development cycle varies according to climatic conditions.

In ideal conditions (absence of treatments and favourable climatic conditions), the complete cycle, from infection until release of new spores takes 18 to 20 days.

In order to observe the development of the disease, 6 stages of the disease have been identified (FOURE scale):

### Stage 1



Small depigmentation mark of approximately 500  $\mu$  long and 200  $\mu$  wide, whitish or yellow, progressively turning brown. Those symptoms are not visible in a transmitted light (observed with the light shining through the leaf) and are therefore observable only on the under side of the leaf.

### Stage 2



The depigmentation takes the shape of a generally brown coloured dash, first visible on the inner side of the leaf. This symptom then appears on the upper part of the leaf. This dash then progressively takes on a brown then a black colour on the upper side of the leaf but remains brown on the inner side. It measures generally 4 mm long and 0.5 mm wide. A very high density of stages 1 on the leaves causes stages 2 to appear very quickly, rapidly causing the blackening of the leaf and the appearance of necrotic patches.

### Stage 3



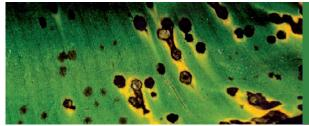
This stage differs from the preceding one in its dimensions. The dash gets longer, broader and may, under certain conditions, reach 20 to 30 mm.

### Stage 4



It appears as a brown, coloured mark on the inner side of the leaf, a black one on the upper side, round or elliptical in shape only visible if the density of the dashes of stages 2 and 3 is not much important on the leaf. This mark is sometimes surrounded by a lighter halo. Its dimensions are variable.

### Stage 5



The elliptic mark blackens completely. It is generally surrounded by a yellow halo and its centre begins to cave in. The mark has reached its definitive dimensions.

### Stage 6



This last stage shows great analogy with the final stage of the Yellow Sigatoka disease. The centre of the spot dries out and takes on a grey shade. The lesion is generally surrounded by a rather narrow black margin edged itself with a yellow coloured fringe.

It is important to note that fungicides applications can only stop the disease in the two first stages of its development and in absence of coalescence. Their action becomes weak on stages 3 and is ineffective beyond.

# **Control of the disease**

The control of the disease is based on the alternative use of contact, penetrant and systemic fungicides of different action site, in order to prevent or delay the build-up of fungal resistance, together with an adjuvant allowing even distribution on the leaves with a low application volume, with or without water.

### **Fungicide resistance**



The FRAC (Fungicide Resistance Action Committee) Banana Working Group provides guidelines for resistance management.

In general terms, the application of fungicides with different modes of action in mixtures (both ready formulations and tank mixtures) and the alternation between non-cross-resistant fungicide classes are both suitable approaches to minimize the risk of resistance development. These use strategies are valuable for all site-specific fungicides and in situations when there is a need to cope with decreasedsensitivity.

Another important tool in anti-resistance strategies is the restriction of the number of applications per year. A combination of limitation of spray applications, alternation and the use of mixtures will ensure efficient and sustainable disease control by using the maximum of tools available for resistance management.

The use of efficient integrated disease management measures in parallel to fungicide spray programs, e.g., resistant varieties, biological control measures or cultural practices, will further decrease the selection pressure and thus resistance risk. A summary of FRAC guidelines for bananas is given on pages 12 and 13.

Care should be taken when using penetrant and systemic fungicides, as they act in a site specific way on the fungus. When used repetitively, the fungus can become resistant to the fungicide, due to the selection pressure they exert upon the fungus.

Specific and updated recommendations are available from the FRAC Banana Working Group and can be found at www.frac.info.

### **Paraffinic Adjuvant**



The choice of the adjuvant is essential. The objectives to achieve are:

- To allow an even distribution of the fungicide on the selected target (the leaves),
- To slow down the development of the disease by enhancing the incubation period,
- To increase the development time between one stage to another,
- To increase the contact period and the penetration of the fungicide at the cuticle and stomata level.

#### The Banole<sup>®</sup> Adjuvant

TotalEnergies research centre worked closely with banana growers to develop a new adjuvant which would achieve all these objectives. Due to its innovative characteristics compared to those of a classical spray oil, BANOLE® increases the efficacy of the treatments without inducing phytotoxicity, even at high concentrations, and avoids any danger to human beings and the environment.

These innovative characteristics result in better disease control. The improvement in the field can be explained by the physico-chemical properties of BANOLE<sup>®</sup> oil:

#### → A better penetration and distribution of the product

The optimum viscosity of BANOLE<sup>®</sup> allows for better leaf penetration and a better distribution of the application (as observed in the field).

#### → A highly adhesive film

The optimum viscosity of BANOLE<sup>®</sup> means also low volatibility. Its superficial tension explains the optimum duration of the oily layer on the leaves. Wash-off phenomena, which is responsible for the overconsumption of fungicides, is therefore avoided.

### Summary of FRAC guidelines for Banana

Chemical class fungicides	Solo or mixtures	Alternation or blocks	Maximum number of applications	Spray timing
Demethylation inhibitors (DMI's) - difenoconazole - epoxiconazole - fenbuconazole - flutriafol - metconazole - propiconazole - tebuconazole - tetraconazole - triadimenol	only in mixtures	only in full alternation	8 not more than 50% of total number of sprays	*
Amine fungicides - spiroxamine - fenpropimorph - fenpropidin - tridemorph	block of maximum 2 consecutive sprays, full alternation preferred	block of maximum 2 consecutive sprays, full alternation preferred	15 not more than 50% of total number of sprays	no restrictions within manufacturer's labels
Inhibitors Qo (Qols) - azoxystrobin - pyraclostrobin - trifloxystrobin	only in mixtures	only in full alternation	3 not more than 33% of total number of sprays	**
<mark>Inhibitors Qi (Qils)</mark> - fenpicoxamid	only in mixtures	only in full alternation	3 not more than 33% of total number of sprays	**
<mark>Anilinopyrimidines (APs)</mark> - Pyrimetanil	only in mixtures	only in full alternation	8 not more than 50% of total number of sprays	no restrictions within manufacturer's labels
<b>Benzimidazoles (BCMs)</b> - benomyl - carbendazine - thiophanate - thiophanate methyl	only in mixtures	only in full alternation	3 not more than 33% of total number of sprays	**



Chemical class fungicides	Solo or mixtures	Alternation or blocks	Maximum number of applications	Spray timing	
<mark>Toluamides</mark> - zoxamide	only in mixtures	only in full alternation	4 not more than 33% of total number of sprays	**	
<u>N-Phenylcarbamates</u> - dietofencarb	only in mixtures	only in full alternation	3 not more than 33% of total number of sprays	**	
Inhibitors SDH (SDHIs) - boscalid - Fluopyram - fluxapyroxad - isopyrazam	only in mixtures	only in full alternation	3 not more than 33% of total number of sprays	**	
<u>Guanidines</u> - dodine	only in mixtures	only in full alternation	6 not more than 33% of total number of sprays	***	
<u>Multi-sites</u>	only in mixtures	no restrictions within manufacturer's labels	no limits within manufacturer's labels	no restrictions within manufacturer's labels	
<u>Biologicals</u>	only in mixtures	no restrictions within manufacturer's labels	no limits within manufacturer's labels	no restrictions within manufacturer's labels	

\* Applications starting preferably at onset of annual disease progression curve

\*\* Preferably at lower disease pressure; sprays must be separated by at least 3 months

\*\*\* Preferably at lower disease pressure; sprays must be separated by at least 6 weeks.

source: <u>www.frac.info</u>

#### → An optimum contact duration

This optimum contact duration is due to an homogeneous evaporation according to a narrow distillation range (30 to 40°C, which is an indication of the homogeneity of the product).

#### → Fast penetration

BANOLE®'s fast penetration is due to its high paraffinic content. The molecular structure of BANOLE® allows a fast dissolution of the cuticle protecting the leaves.

#### Absence of phytotoxicity even at high concentrations Absence of toxicity for the environment

The high unsulphonated residue value number together with a very low acidity indicate BANOLE<sup>®</sup> is a highly refined adjuvant. In fact, BANOLE<sup>®</sup> is produced under very strict conditions focusing on the elimination of all toxic molecules (sulphur compounds, polycyclic aromatics...) to protect both the plant and the environment.

Numerous tests carried out by independent laboratories and institutions have evaluated the non hazardous character of the product :

- a) Non toxic on most plants (see biological data)
- b) Non hazardous for persons using the product (see toxicological data)
  - Mutagenicity test : no irreversible reaction
  - Acute dermal/eye irritation : non irritant
  - Skin sensitisation test : no reaction

#### → Biodegradability

BANOLE® is biodegradable and non hazardous for the environment. BANOLE® can be used in organic productions.





### **Biological forecast**

The methodology of the forecasting is based on the analysis of biological descriptors which enable to anticipate the future evolution of the disease and carry out fungicide applications before the crop is affected.

#### → Biological Forecast, Method

The method used is the state of evolution, method designed by CIRAD\*. Initially designed to combat Yellow Sigatoka in the Antilles (GANRY & MEYER, 1972-1973), it was latter adapted to Black Sigatoka control in West Africa (FOURE 1982-1988; TERNISIEN 1985) and Latin America (BUREAU 1990-1994).

#### → Observation plots

Observations are done on a weekly basis, in a plot where 10 plants, selected at random are observed every week. Observations consist in reading leaves II, III, IV (from the top to the bottom) and note the most advanced stage of the disease on a chart.

The observation plot must be as representative as possible of the behaviour of the disease for a given area.

In a banana plantation, infection is seldom homogeneous. There are sensible areas called « hot spots » where the disease develops faster than in the rest of the plantation.

These areas are not reflecting the development of the disease in the plantation and therefore must be the object of a separate survey. Selecting an observation plot in such an area would lead to a wrong appreciation of the evolution of the disease and therefore contributes to spray in excess.

The number of observation plots is not given according to the surface of the plantation but according to its homogenicity.

Observations are made on first cycle plots in order to dispose of a sensible vegetal material which allows early detection of the disease. When there are already first cycle plots, it is possible to plant a small observation plot (about 40 plants) within the plantation.

Observations continue from stage 10 leaves till flowering, it will be necessary to prepare following cycle observation plots to avoid discontinuities in the observations.

\* CIRAD: International Center for co-operation in Agronomic Research for Development, Montpellier, France



#### Observations of the disease

Observations are done on a weekly basis on leaves II, III and IV to detect the presence of the disease as soon as possible.

The research of stage 1 is realized on the inner side of the leaf, on the apical left part in priority, which corresponds to the area first exposed to ascospores infections during the defurling of the leaf.

Stages 2 and 3 may then be observed on both sides of the leaf.

Doing these observations, the operator note, on the state of evolution chart, the most advanced stage present on leaves II, III and IV and gives, together with it, a quantitative estimation by putting the sign + or – if he considers there are more or less than 50 dashes for a considered stage.

It is also interesting, although it is not part of the state of evolution method, to note the youngest leaf spotted to have a quick idea of sanitary level of the plantation.

From the information cited above, it is possible to calculate the state of evolution.

#### → Calculation

The first stage consists in calculating the gross sum (SB).

According to leaf position, each Sigatoka stage has a severity coefficient characterising disease evolution speed according to the following chart:

Sigatoka stage	Density	Leaf number						
	of lesions	II	111	IV				
1	-	60	40	20				
'	+	100	80	60				
2	-	100	80	60				
	+	140	120	100				
3	-	140	120	100				
	+	180	160	140				

On the observation chart, stages of the same category are added together (all stages 1-, then all stages 1+, etc...) then multiplied by their respective severity coefficient.


The addition of the data thereby obtained constitutes the gross sum (see example of calculation on the enclosed chart).

#### → Candela correction - Corrected sum

The objective of this correction is to reduce gross sum variations due to the emission of a new leaf between two observations.

In the state of evolution method (see above chart), the difference of gross sum between two leaves is 20. The step of one candela stage to the next one is therefore characterised by a difference of 20/5 (5 cigar stages) = 4.

#### → Candela development stages: A-B-C-D-E



#### To bring every sum to stage A, it is necessary to subtract the following quantities:

4 for stage B (noted 0.2) 8 for stage C (noted 0.4) 12 for stage D (noted 0.6) 16 for stage E (noted 0.8)

In practise, we multiply, for each plant observed, the decimal part of the « cigar stage » by the number of leaves with a note different from 0.

The total of these values, multiplied by 2, gives the corrective term for the state of evolution, CE. Corrected sum (SEV) is then SB-CE.

#### → Foliar emission correction : state of evolution

The final state of evolution value (EE), is the product between SEV and REFi.

State of evolution is the expression of a speed. Sigatoka stage and leaf number are correlated to time through foliar emission.

Foliar emission rhythm is given by the difference between actual foliar emission (EFA) and past foliar emission (EFP).

observations

REFi represents the average foliar emission rhythm for 10 days.

$REFi = \Sigma .REF \times 10$	
nb n	
with: <b>Σ</b> . REF	: REF sum per plant
N	: interval in days between two
Nb	: number of plants observed

#### **Biological forecasting Black Sigatoka**

PLANT N°	EFP	EFA	REF	CE	Leaf position II III IV		Youngest leaf streaked	Youngest leaf spotted	Stages	Nb of leaves infected II III IV		Notes obtained II III IV		ed		
A3	16.2	17.4	1.2	8		1+	1-	3	8	1-	1		7	60		140
B8	16.6	17.8	1.2	8			1-	4	8	1+	1	1	1	80	60	40
C5	15.2	16.8	1.6	16		2-	1-	3	8	2-		1			80	
D9	16.2	17.4	1.2	4			1-	4	8	2+		1			100	
E2	15.4	16.8	1.4	8			1-	4	8	3-						
F7	16.2	17.2	1	4	1-		1-	2	10	3+						
G4	15.4	16.6	1.2	6			1-	4	9							
H8	16.4	17.4	1	-				5	11							
15	16.8	18.2	1.4	4	1+	2+		2	12							
L9	15.0	15.8	0.8	8			1+	4	9							
S. REF			12								TO	TAL (5	60)	140	240	180
S. CE				66												
N			7													
REFi			1.7		Α	verag	ge	4.2	9.2							

CE = 132 (66 x 2) SB = 560 SEV = (SB-CE) = 560 - 132 = 428

```
REF + REFi/2 = REFi
1.8 + 1.7/2 = 1.8
```

EVOLUTION STATE = SEV X REFI EE = (428 x 1.8) = 770

#### → Interpretation of the results

Every week, state of evolution values are plotted on a graph in order to establish a curve which allows to follow the development of the disease in time, and anticipate its probable evolution.

It is then the trend of the curve which will provoke the decision to spray. In practise, there is no critical threshold at which the decision should be taken .

A significant increase of the state of evolution from one week to the other, even if the values remain rather low, must be taken into consideration in order to keep the preventive aspect of the system.

# Conclusion

Black Sigatoka Control Strategy is more effective when applied preventively, using a forecasting system based on biological and climatological data.

The biodegradable paraffinic adjuvant Banole, due to its physico-chemical characteristics, allows an even distribution of the mixture on the leaves. Its narrow distillation range, associated with an appropriate viscosity allows a synergistic effect with both contacts and systemic fungicides used for Sigatoka control.

Furthemore, its high unsulphonated residue level, associated with very low aromatic compounds give the user an insurance of production quality, while respecting the environment.

# Bibliography

→ BUREAU E. 1990 : Adaptation d'un système d'avertissement à la lutte contre la Cercosporiose noire (Mycosphaerella fijiensis MORELET) en plantation de banane plantain au Panama. (Adaptation of a Forecasting System to control Black Sigatoka (Mycosphaerella fijiensis Morelet) in Plantain Plantations of Panama.) Fruits, 45 (4) : 329-338.

→ BUREAU E. 2006 : Origin and composition of mineral spray oils. Influence on production quality and respect of the environment. Pages 826-833 in Proceedings of the XVII th ACORBAT meeting, E. Soprano, F.A. Tcacenco, L.A. Lichtemberg, M. C. Silva editors, Joinville, Brazil, 15-20 October 2006.

→ BUREAU E. - GANRY J. 1987 : A climatic forecasting system to control banana Sigatoka (*Mycosphaerella musicola*), using sterol biosynthesis inhibiting fungicides. Fruits, 42 (4) : 199-205.

→ BUREAU E. - MARIN D. - GUZMAN J.A. 1992 : El sistema de preaviso para el combate de la Sigatoka negra en banano y platano. UPEB, 40 p.

→ BUREAU E. - GANRY J. - ZAPATER M.F. - LAVILLE E. 1982 : Les Cercosporioses du bananier et leurs traitements. Evolution des populations pathogènes. Distribution géographique et évolution des populations de *Mycosphaerella musicola* résistantes aux Benzimidazoles dans les zones bananières de Guadeloupe. Fruits, 37 (11) : 665-672.

→ FOURE E. 1982 : Les Cercosporioses du bananier et leurs traitements. Comportement des variétés. Etude de la sensibilité variétale des bananiers et des plantains à *Mycosphaerella fijiensis* MORELET au Gabon. I-Incubation et évolution de la maladie. II- Etude de quelques paramètres. Fruits, 37 (12) : 749-759.

→ FOURE E. 1988 : Stratégies de lutte conre la Cercosporiose noire des bananiers et plantains provoquée par *Mycosphaerella fijiensis* MORELET. Avertissement biologique au Cameroun. Evaluation des possibilités d'amélioration : Fruits, 45 (5) : 269-2745.

→ Foure E. - Ganry J. 2008: A biological forecasting system to control Black Leaf Streak disease of bananas and plantains, Fruits, vol. 63 (5): 311-317.

→ GANRY J. - LAVILLE E. 1983 : Les Cercosporioses du bananier et leurs traitements. Evolution des méthodes de traitement. 1) Traitements fongicides. 2) Avertissement. Fruits, 38 (1) : 3-20.

→ GANRY J. – MEYER J.P. 1972 : La lutte controlée contre la Cercosporiose aux Antilles. Bases climatiques de l'avertissement. Techniques d'observation et de numération de la maladie. Fruits, 27 (11) : 767-774.

→ GANRY J. - MEYER J.P. 1973 : Application de techniques d'observation et de numération de la maladie - Bilan de trois années de traitements à cycle long. Fruits, 29 (19) : 671-680.

→ JONES D.R. 2002 : The distribution and importance of the *Mycosphaerella* leaf spot diseases of banana, P.p 25-41 in *Mycospharella* leaf spot deseases of bananas: present status and outlook (L. Jacome, P. Lepoivre, D.Marin, R. Ortiz, R.Romero and J.V. Escalant, ed.). INIBAP – Proceedings of the 2nd International workshop on *Mycosphaerella* leaf spot disease held in San José, Costa Rica, 20-23 May 2002.

→ TERNISIEN E. 1985 : Les Cercosporioses des bananiers et plantains. Méthode de lutte, avertissements, perspectives au Cameroun. Mémoire de fin d'études de l'ENITH option horticulture à Angers, 1985-09.

#### → WEB SITES :

www.specialfluids.totalenergies.com www.cirad.fr (International Centre for Cooperation in Agronomic Research for the Development) http://bananasbiodiversityinternational.org (Research group on banana biodiversity) www.frac.info (Fungicide Resistance Action Committee)

# **Banole<sup>®</sup> distributors**

### TotalEnergies group affiliates

#### → TotalEnergies Lubricantes Do Brasil LTDA.

Edificio Mykonos, 5to andar, Rua Gomes de Carvalho, 1356 Via Olimpia, São Paulo, Brazil Tel: +(55) 11 3054 8155 beatriz.tavares@totalenergiesbr.com.br

#### → TotalEnergies Cameroun S.A.

589, Boulevard de la Liberté Akwa – Douala B.P. 4048 Douala – Cameroon Tel: +(237) 342 63 41 - Fax: +(237) 342 84 58 francois.jabea@totalenergies.cm

#### → TotalEnergies Caraïbes

Zone Industrielle Californie BP 436 – 97232 Le Lamentin – Martinique Tel: +596 596 509 369 - Fax: +596 596 507 655 amandine.delorme@totalenergies-caraibes.com www.totalenergies-caraibes.com

#### → TotalEnergies Marketing Colombia SAS

Teleport Business Park Calle 113 # 7 -21, Bloque A - 7th floor Bogota, CO Tel: +57 60 1 743 79 50 cindy.franco@totalenergies.co

#### → TotalEnergies Côte D'ivoire S.A.

Immeuble Rive Gauche 100 avenue des Brasseurs – Zone 3 01 BP 336 Abidjan 01 – Republic of Ivory Coast Tel: +(225) 20 31 61 16 - Fax: +(225) 20 33 42 08 service.clients@totalenergies.ci

→ TotalEnergies V-Energy S.A Av. Winston Churchill, Torre Acrópolis Piantini – Santo Domingo – REPÚBLICA DOMINICANA Tel: +1 (809) 227 4300 marino.aybar@totalenergies.do

→ TotalEnergies Marketing Guadeloupe Immeuble Adonis, BP 2142 - ZAC Houelbourg Sud 97194 Jarry cedext - Guadeloupe Tel: +590 590 26 45 32 danielle.zou-montezume@totalenergies.ag

→ TotalEnergies Petroleum India PVT. LTD 5th Floor, Leela Galleria, Andheri (East) Mumbai – 400059 – India Tel: +(91) 22 67232530 - Fax: +(91) 22 67232600 ashish.gupta@totalenergies.com www.specialfluids.totalenergies.com

#### → TotalEnergies jamaïca LTD.

10 – Ruthven Road Kingston 10 – Jamaica Tel: +1 876 968 64 07 - Fax: +1 876 920 74 87 jjoseph@totalenergiesjamaica.com.jm

#### → TotalEnergies Mexico

Av. 8 de Julio 2462, Zona Industrial, C.P. 44940 Guadalajara, Jalisco – Mexico Switchboard: +52 33 3812 2300 mario.serna@totalenergies.com.mx www.totalenergies.com.mx

#### → TotalEnergies Philippines Corporation

7th Floor, 11th Corporate Center 11th Avenue corner Triangle Drive North Bonifacio Global City 1634 Taguig City – Philippines Tel: +(63) 2 849 0888 - Fax: +(63) 2 849 0989 magellan.mangabat@totalenergies.com

#### → TotalEnergies Petroleum Puerto Rico Corp.

Galería San Patricio, Suite 202 Tabonuco Street B-5, Guaynabo, PR 00968 P.O. Box 362916, San Juan, PR 00936-2916 Direct: +1 787 749 7782 Tel: +1 787 783 4625 - Fax: +1 787 783 0407 carlos.arroyo@tpprc.com www.totalenergies.com.pr

#### → TotalEnergies Petroleum (Shanghai) Co., LTD.

Room 2108, 230 Tianhe Road Guangzhou, 510620 – People's Republic of China Tel: +86 (20) 3811 6263 - Cel: +86 189 2237 1288 ben.tan@totalenergies.com

#### → TotalEnergies Marketing Vietnam Company Limited

Unit #1601, 16th Floor, Sailing Tower, 111A Pasteur District 1, Ho Chi Minh City, Viet Nam Tel: (+84)983 447 256 van-do.ho@totalenergies.com

# **Banole<sup>®</sup> distributors**

### **Independent distributors**

#### → CALOSA

#### (Castillo Lora Soluciones Agricolas, S.R.L) Avenida Buenaventura Freites nº 16,

Jardines del Norte - Santo Domingo Dominican Republic Tel: +(809) 472 0333 / 472 0221 ramon.castillo@calosa.com.do www.calosa.com.do

#### → Duwest Guatemala S.A

5a Avenida 16-62, zona 10 9 Nivel Torre Platina, Centro de Negocios, Guatemala, Guatemala Tel: +502 24205400 / +502 5417 9348 igmar.espinoza@duwest.com www.duwest.com

#### → Koppert West Africa

Abidjan, Ivory Coast Tel: +225-59 50 16 41 jseurt@koppertwestafrica.com www.koppert.com

#### → LUBRISA

(Lubricantes Internacionales S.A.) Cuenca # 602 y Guillermo Davis Durán - Ecuador Tel: +(593) 4 2153 164 - Fax: +(593) 4 2153 188 pgarzon@lubrisa.com www.lubrisa.com

→ Mars Agri Ventures & Commodities, Inc. J. Saavedra St. Torril, Davao City, Philippines Tels: (63-82) 291 0728 : 291 0928 rhyan.narvacan@marsagriventures.com


#### → MTF International LLC.

1330 Post Oak Blvd, suite 1390 Houston, TX. 77056 Tel: +(506)-6366-2870; +1(419)-830-0473 Guillermo A. Jiménez Ch. OPERATIONS and MARKETING Director Guillermo.Jimenez@MTF-International.com

#### → quantiQ Distribuidora

Av. Angélica, 2346 São Paulo-SP, Brazil 01228-200 Tel: +55 08007217724 agroindustria@quantiq.com.br





### **TotalEnergies Fluids**

24 Cours Michelet - La Défense 10 92069 Paris La Défense Cedex France specialfluids.totalenergies.com

